# RESEARCH

# **Open Access**

# CrossMark

# The 100 most cited articles in ectopic pregnancy: a bibliometric analysis

Xue-lian Chen<sup>1</sup>, Zi-ru Chen<sup>2†</sup>, Zhen-lan Cao<sup>1</sup>, Ke Han<sup>1</sup>, Ya-wen Tong<sup>1</sup>, Xiao-hui Xiang<sup>3</sup> and Chun-xiu Hu<sup>1\*</sup>

# Abstract

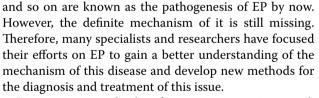
Ectopic pregnancy (EP) remains a major gynecological emergency and is a cause of morbidity or even mortality in women. As a consequence, top citation analysis of EP research in database of the Science Citation Index Expanded is needed to assess the publication trends of leading countries/territories and institutes as well as the research hotspots of EP. A total of 4881 articles relevant to EP were retrieved in the database of the Science Citation Index Expanded from 1965 to present, in which the 100 top-cited articles were selected for further analysis. The number of citations ranged from 81 to 482 (131.57  $\pm$  69.76), with a time span of 40 years between 1969 and 2009. These citation classics came from 14 countries, and 65 of the articles came from the United States. Yale University in Connecticut led the list of classics with six papers. The 100 top-cited articles were published in 32 journals, in which the journal of Fertility and Sterility published the most (23 papers). Stovall TG and Ling FW published the highest number of studies (6 papers each). Articles that originated in the United States and that were published in high-impact journals were most likely to be cited in the field of EP research. Bibliometric analysis was used to provide a historical perspective on the progress in EP research over the past 50 years. Citation analysis is a feasible tool to comprehensively recognize the advances of EP research in the past and future research.

Keywords: Citation analysis, Bibliometrics, Ectopic pregnancy

## Background

Ectopic pregnancy (EP), which is the implantation of a fertilized ovum outside the endometrial cavity and has an approximate incidence of 1.5–2.0 % in all pregnancies, is a potentially life-threatening disease (Chang et al. 2003). With increasing in vitro fertilization (IVF) procedures, there is an increase of Eps (Ramer et al. 2016; Sisti et al. 2016). Currently, it remains a major problem in contemporary gynecological practice and continues to be an important cause of morbidity and mortality in women. EP is also a clinical manifestation of poor fertility prognosis and adverse outcomes in subsequent pregnancies (Musa et al. 2009). Although oviduct inflammation, the history of tubal pregnancy and tubal surgery, the application of assisted reproductive technology (ART)

<sup>1</sup> Department of Obstetrics and Gynecology, Affiliated Hospital, Logistics University of the Chinese People's Armed Police Force, 220 Chenglin Road, Hedong District, Tianjin 300162, China



Citation is an author's reference to a previous work that acknowledges the relevance of that work in contributing to the completion of the author's current paper (Kavanagh et al. 2013). While number of citations is not the only factor in determining an article's relevance, it is arguably our best marker for articles that have been influential in the field (Baldwin et al. 2013). Citation analysis involves ranking and evaluating an article or journal based on the frequency of citation that it receives (Murray et al. 2012). The frequency of citation has significant implications for authors, journals, institutions and even nations (Moed 2009). Citation analysis is the bibliometric process that is used to examine the citation history of a particular paper by examining the citations attributed to that publication. Usually, it involves ranking and



© 2016 The Author(s). This article is distributed under the terms of the Creative Commons Attribution 4.0 International License (http://creativecommons.org/licenses/by/4.0/), which permits unrestricted use, distribution, and reproduction in any medium, provided you give appropriate credit to the original author(s) and the source, provide a link to the Creative Commons license, and indicate if changes were made.

<sup>\*</sup>Correspondence: chunxiuchunxiu@126.com

<sup>&</sup>lt;sup>†</sup>Xue-lian Chen and Zi-ru Chen contributed equally to this work

Full list of author information is available at the end of the article

evaluating an article or journal based on the number of citations that it has received.

To systematically review the citation classics dedicated to EP, we evaluated the current literature for the 100 most frequently cited articles in an attempt to provide a bibliometric perspective of the progress in this field. To our knowledge, this is the first study to quantify and analyze the most frequently cited papers to review the history of EP.

## Methods

The database (Web of Science Expanded citation index) of the Institute for Scientific Information (ISI) from 1965 to 2015 was searched using the keyword "ectopic pregnanc\*" to identify the citation classics. This database includes peer-reviewed publications indexed from more than 10,000 high-impact journals worldwide. Only papers that had been published as an "article" were selected for further study and no language restriction criteria was applied in our study. Each article in the top 100 cited list was reviewed, and the information including number of citations, authorship, journals, institution and country of origin, and year of publication was retrieved. Country of origin was defined based on the first author's address. The addresses of other authors were noted to determine whether international collaboration was involved.

#### Results

The 100 most frequently cited articles related to EP were identified using Science Citation Index Expanded (SCI-expanded). A total of 6872 papers were identified in the period from 1965 to 2015, with 4881 classified as "article", 384 classified as "review", 499 classified as "letter", 245 classified as "proceeding paper", 410 classified as "meeting abstract"; the remaining were classified as "other". The selection process of the articles is shown in Fig. 1, and the top 100 cited articles composing our final list are shown in Table 1. By reading the abstract or full text of the original 100 most cited articles, a total of 15 articles like the 15th paper written by Gaydos et al. (1998) and the 25th one contributed by Conway et al. (1997) were eliminated because of its minor relevance to EP.

The most cited paper was contributed by Kalman et al. (1999) with 482 citations, whereas the 100th paper by Chegini and Flanders (1992) was cited 86 times. The mean number of citations was 132 (SD 69.76). The oldest citation classic on the list was ranked at position 62 and was published in 1969 by Kobayashi et al. (1969) (96 citations), and the most recent paper was at position 82 and was published in 2009 (88 citations) by Schumacher et al. (2009). In analyzing the list by publishing decade, most of the top 100 papers were published in the 1990s, and no top 100 paper was published in the 2010s (Fig. 2).

Several authors published multiple papers in the top 100 list (Fig. 3; Table 2). Both Stovall TG and Ling FW, who published six papers, appeared at the top of the list, followed by Decherney AH, Pouly JL and Buster JE with five papers. In regard to the first author and corresponding author, Stovall TG appeared at the top of the list with four papers, followed by Decherney AH also with four first author papers, in which Barnhart was the corresponding author as well.

The journal of Fertility and Sterility published the highest number of papers (23), followed closely by Obstetrics and Gynecology (15), American Journal of Obstetrics and Gynecology (10), New England Journal of Medicine (6) and JAMA—Journal of The American Medical Association (6). The detailed results are shown in Table 3.


Of the top 100 articles, 65 papers were from the United States, followed by the United Kingdom and France (Table 4). In regard to institution contribution (Table 5), Yale University in Connecticut contributed seven papers, whereas the Center for Disease Control and Prevention in Atlanta, Georgia published six papers each. Of all of the articles, 36 resulted from multi-institutional collaboration, 4 from multinational collaboration, and 64 from individual institutions.

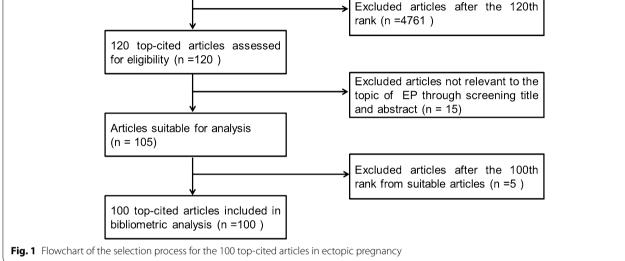
Additionally, high-frequency keywords that appeared more than ten times in the 100 most cited articles, including EP, treatment, risk factors, methotrexate, diagnosis, tubal pregnancy, *Chlamydia trachomatis* infections, human chorionic gonadotropin (HCG), pelvic inflammatory disease, ultrasound, were screened to determine the hot topics in EP research (Table 6).

#### Discussion

The term "citation classics" was first introduced by Eugene Garfield in 1987 in a study to identify the 100 most-cited JAMA articles (Garfield 1987). Since then, citation classics have been studied by many authors in various fields. The number of times that an article is cited is a good way of measuring the impact that the article has on a specific field or topic and, in turn, allows both the author and the journal to be evaluated (Garfield 1972). In our study, the SCI-expanded was used to identify the 100 most cited papers in EP to produce a list of citation classics in this field. This list provides us with a source of great value in terms of the authors and topics that have had a profound influence in the area of EP over the past 50 years.

The present study summarizes several features of influential articles in EP research over the past 50 years. For instance, we found that half of the 100 most cited papers were published in the 1990s, which suggests that older papers are cited more (Picknett and Davis 1999). The articles in 1990s were neither too old to have some outdated





opinions nor too early to have time to be proven or cited. In fact, it has been found that the true impact and importance of an article cannot often be precisely assessed for at least two decades after it is published (Baltussen and Kindler 2004).

A high citation frequency also demonstrates that other authors have formulated opinions on the topic and that it has generated discussion and debate (Nason et al. 2013). In our study, these top 100 articles were published in 32 peer-reviewed journals of high quality, as demonstrated by their impact factor (mean 10.421, range 1.535–55.873). The impact factor of a journal is generally accepted as a representation of the scientific quality of a publication. With further analysis, we found that most of the top-cited articles were published in high-impact journals, which is consistent with the results of other reviews. It is generally presumed that articles that are published in high-impact journals are more likely to have an extensive popularity among readers and thus have a greater potential for citation, which in turn maintains the high impact factor of these journals. This factor also supports the well-known paradigm that top-cited articles are often published in journals topping the impact factor list, which in turn maintains the high impact factor of these journals (Garfield 2006). Additionally, it was found that American authors tended to cite local papers (Campbell 1990), and that US reviewers had a significant preference to accept papers written by native researchers (Link 1998).

Additionally, we found that all of the papers in the top 100 were written in the English language and that a majority of them were from the United States. One of the underlying reasons might be due to the large population of senior researchers, adequate research budgets and superior scientific research conditions for scientific investigation. Besides, because of the powerful influence of English-speaking countries like USA, UK and so on and the fact that English is the official language using by most countries and is the world's most extensive second language, English is widely used all over the word. Collaboration has increased at the author, institution and country levels, which is supported by many earlier studies (Kliegl and Bates 2011). Of the top 100 cited papers, 64 came from individual institutions, 36 came from multi-institutional collaboration, and 4 came from multinational collaboration. This finding reflects that teamwork awareness, in some cases, is of great importance and that scientific collaboration plays an indispensable role in the progress of scientific research.

# Table 1 List of the 100 top-cited articles in ectopic pregnancy

Rank	Articles	Citation times
1	Kalman S, Mitchell W, Marathe R, et al.: Comparative genomes of <i>Chlamydia pneumoniae</i> and <i>C. trachomatis</i> . Nat Genet. 1999. 21(4):385–389	
2	Westroml L, Joesoef R, Reynolds G, et al.: Pelvic inflammatory disease and fertility—a cohort study of 1844 women with laparo- scopically verified disease and 657 control women with normal laparoscopic results. Sex Transm Dis. 1992. 19(4):185–192	
3	Cates W, Wasserheit JN: Genital chlamydial infections—epidemiology and reproductive sequelae. Am J Obstet Gynecol. 1991. 164(6):1771–1781	359
4	Miller WC, Ford CA, Morris M, et al.: Prevalence of chlamydial and gonococcal infections among young adults in the United States. JAMA—J Am Med Assoc. 2004. 291(18):2229–2236	321
5	Andersen AMN, Wohlfahrt J, Christens P, et al.: Maternal age and fetal loss: population based register linkage study. Brit Med J. 2000. 320(7251):1708–1712	317
6	Stovall TG, Ling FW: Single-dose methotrexate—an expanded clinical-trial. Am J Obstet Gynecol. 1993. 168(6):1759–1765	251
7	Kadar N, Caldwell BV, Romero R: A method of screening for ectopic pregnancy and its indications. Obstet Gynecol. 1981. 58(2):162–166	242
8	Kadar N, Devore G, Romero R: Discriminatory Hcg zone—its use in the sonographic evaluation for ectopic pregnancy. Obstet Gynecol. 1981. 58(2):156–161	235
9	Pouly JL, Mahnes H, Mage G, et al.: Conservative laparoscopic treatment of 321 ectopic pregnancies. Fertil Steril. 1986. 46(6):1093–1097	230
10	Peyron R, Aubeny E, Targosz V, et al.: Early termination of pregnancy with mifepristone (Ru-486) and the orally active prosta- glandin misoprostol. New Engl J Med. 1993. 328(21):1509–1513	224
11	Westrom L, Bengtsson LP, Mardh PA: Incidence, trends, and risks of ectopic pregnancy in a population of women. Brit Med J. 1981. 282(6257):15–18	219
12	Lundorff P, Hahlin M, Kallfelt B, et al.: Adhesion formation after laparoscopic surgery in tubal pregnancy—a randomized trial versus laparotomy. Fertil Steril. 1991. 55(5):911–915	201
13	Breen JL: A 21 year survey of 654 ectopic pregnancies. Am J Obstet Gynecol. 1970. 106(7):1004	197
14	Jurkovic D, Hillaby K, Woelfer B, et al.: First-trimester diagnosis and management of pregnancies implanted into the lower uterine segment cesarean section scar. Ultrasound Obst Gynecol. 2003. 21(3):220–227	182
15	Stovall TG, Ling FW, Gray LA: Single-dose methotrexate for treatment of ectopic pregnancy. Obstet Gynecol. 1991. 77(5):754–757	172
16	Bruhat MA, Manhes H, Mage G, et al.: Treatment of ectopic pregnancy by means of laparoscopy. Fertil Steril. 1980. 33(4):411– 414	169
17	Castles A, Adams EK, Melvin CL, et al.: Effects of smoking during pregnancy—five meta-analyses. Am Journal Prev Med. 1999. 16(3):208–215	167
18	Stovall TG, Ling FW, Gray LA, et al.: Methotrexate treatment of unruptured ectopic pregnancy—a report of 100 cases. Obstet Gynecol. 1991. 77(5):749–753	162
19	Peipert JF: Genital chlamydial infections. New Engl J Med. 2003. 349(25):2424–2430	156
20	Balen AH, Tan SL, Macdougall J, et al.: Miscarriage rates following invitro fertilization are increased in women with polycystic ovaries and reduced by pituitary desensitization with buserelin. Hum Reprod. 1993. 8(6):959–964	156
21	Beral V: Epidemiological study of recent trends in ectopic pregnancy. Brit J Obstet Gynaec. 1975. 82(10):775-782	155
22	Ory SJ, Villanueva AL, Sand PK, et al.: Conservative treatment of ectopic pregnancy with methotrexate. Am J Obstet Gynecol. 1986. 154(6):1299–1306	152
23	Hillis SD, Owens LM, Marchbanks PA, et al.: Recurrent chlamydial infections increase the risks of hospitalization for ectopic pregnancy and pelvic inflammatory disease. Am J Obstet Gynecol. 1997. 176(1):103–107	151
24	Hillis SD, Joesoef R, Marchbanks PA, et al.: Delayed care of pelvic inflammatory disease as a risk factor for impaired fertility. Am J Obstet Gynecol. 1993. 168(5):1503–1509	148
25	Seow KM, Huang LW, Lin YH, et al.: Cesarean scar pregnancy: issues in management. Ultrasound Obst Gyn. 2004. 23(3):L247– 253	143
26	Ankum WM, Mol BWJ, Vander Veen F, et al.: Risk factors for ectopic pregnancy: a meta-analysis. Fertil Steril. 1996. 65(6):1093– 1099	142
27	Lapensee L, Paquette Y, Bleau G: Allelic polymorphism and chromosomal localization of the human oviductin gene (Muc9). Fertil Steril. 1997. 68(4):702–708	137
28	Chow JM, Yonekura ML, Richwald GA, et al.: The association between <i>Chlamydia trachomatis</i> and ectopic pregnancy—a matched-pair, case–control study. JAMA—J Am Med Assoc. 1990. 263(23):3164–3167	137
29	Ness RB, Soper DE, Holley RL, et al.: Effectiveness of inpatient and outpatient treatment strategies for women with pelvic inflammatory disease: results from the pelvic inflammatory disease evaluation and clinical health (PEACH) randomized trial. Am J Obstet Gynecol. 2002. 186(5):929–937	132

# Table 1 continued

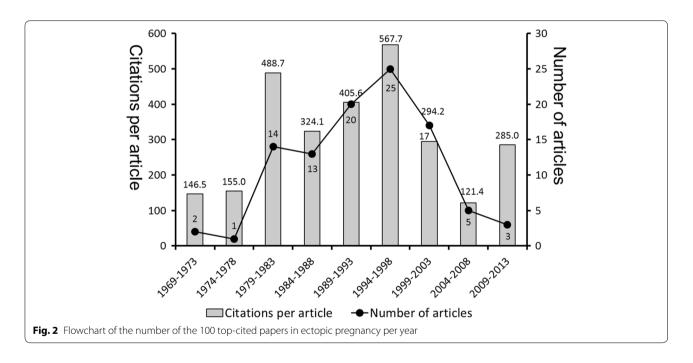
Rank	Articles					
<ul> <li>Hemminki E, Merilainen J: Long-term effects of cesarean sections: ectopic pregnancies and placental problem Gynecol. 1996. 174(5):1569–1574</li> </ul>		132				
31	Lipscomb GH, McCord ML, Stovall TG, et al.: Predictors of success of methotrexate treatment in women with tubal ectopic pregnancies. New Engl J Med. 1999. 341(26):1974–1978					
32	Egger M, Low N, Smith GD, et al.: Screening for chlamydial infections and the risk of ectopic pregnancy in a county in Sweden: ecological analysis. Brit Med J. 1998. 316(7147):1776–1780					
33	Cacciatore B. Stenman UH. Ylostalo P: Diagnosis of ectopic pregnancy by vaginal ultrasonography in combination with a discriminatory serum Hcg level of 1000-lu/1 (Irp). Brit J Obstet Gynaec. 1990. 97(10):904–908	129				
34	Sauer MV, Gorrill MJ, Rodi IA, et al.: Nonsurgical management of unruptured ectopic pregnancy—an extended clinical-trial. Fertil Steril. 1987. 48(5):752–755	129				
35	Wald NJ, Hackshaw AK: Cigarette smoking: an epidemiological overview. Brit Med Bull. 1996. 52(1):3–11	126				
36	Decherney A, Kase N: Conservative surgical management of unruptured ectopic pregnancy. Obstet Gynecol. 1979. 54(4):451–455	124				
37	Whittington WLH, Kent C, Kissinger P, et al.: Determinants of persistent and recurrent <i>Chlamydia trachomatis</i> infection in young women—results of a multicenter cohort study. Sex Transm Dis. 2001. 28(2):117–123	123				
38	Craven CM, Morgan T, Ward K: Decidual spiral artery remodelling begins before cellular interaction with cytotrophoblasts. Placenta. 1998. 19(4):241–252	122				
39	Stovall TG, Ling FW, Buster JE: Outpatient chemotherapy of unruptured ectopic pregnancy. Fertil Steril. 1989. 51(3):435–438	121				
40	Lau S, Tulandi T: Conservative medical and surgical management of interstitial ectopic pregnancy. Fertil Steril. 1999. 72(2):207–215	117				
41	Schoolcraft WB, Surrey ES, Gardner DK: Embryo transfer: techniques and variables affecting success. Fertil Steril. 2001. 76(5):863–870	115				
42	Rubin GL, Peterson HB, Dorfman SF, et al.: Ectopic pregnancy in the United-States—1970 through 1978. JAMA-J Am Med Assoc. 1983. 249(13):1725–1729	115				
43	Ostergaard L, andersen B, Moller JK, et al.: Home sampling versus conventional swab sampling for screening of <i>Chlamydia trachomatis</i> in women: a cluster-randomized 1-year follow-up study. Clin Infect Dis. 2000. 31(4):951–957	113				
44	Bouyer J, Coste J, Shojaei T, et al.: Risk factors for ectopic pregnancy: a comprehensive analysis based on a large case–control, population-based study in France. Am J Epidemiol. 2003. 157(3):185–194	112				
45	Diav-Citrin O, Park YH, Veerasuntharam G, et al.: The safety of mesalamine in human pregnancy: a prospective controlled cohort study. Gastroenterology. 1998. 114(1):23–28	112				
46	Godin PA, Bassil S, Donnez J: An ectopic pregnancy developing in a previous caesarian section scar. Fertil Steril. 1997. 67(2):398–400	111				
47	Rogers JM: Tobacco and pregnancy. Reprod Toxicol. 2009. 28(2):152–160	107				
48	Rein DB, Kassler WJ, Irwin KL, et al.: Direct medical cost of pelvic inflammatory disease and its sequelae: decreasing, but still substantial. Obstet Gynecol. 2000. 95(3):397–402	107				
49	Barnhart K, Mennuti MT, Benjamin I, et al.: Prompt diagnosis of ectopic pregnancy in an emergency department setting. Obstet Gynecol. 1994. 84(6);1010–1015	106				
50	Coulam CB: Epidemiology of recurrent spontaneous-abortion. Am J Reprod Immunol. 1991. 26(1):23–27	106				
51	Decherney AH, Diamond MP: Laparoscopic salpingostomy for ectopic pregnancy. Obstet Gynecol. 1987. 70(6):948–950	106				
52	Hausknecht RU: Methotrexate and misoprostol to terminate early-pregnancy. New Engl J Med. 1995. 333(9):537–540	105				
53	Ory HW: Ectopic pregnancy and intrauterine contraceptive devices—new perspectives. Obstet Gynecol. 1981. 57(2): 137–144	104				
54	Timortritsch IE, Monteagudo A, Matera C, et al.: Sonographic evolution of cornual pregnancies treated without surgery. Obstet Gynecol. 1992. 79(6):1044–1049	103				
55	Fernandez H, Rainhorn JD, Papiernik E, Bellet D, Frydman R: Spontaneous resolution of ectopic pregnancy. Obstet Gynecol. 1988. 71(2):171–174					
56	Asplin BR, Rhodes KV, Levy H, et al.: Insurance status and access to urgent ambulatory care follow-up appointments. JAMA—J Am Med Assoc. 2005. 294(10):1248–1254					
57	Critchley HOD, Jones RL, Lea RG, et al.: Role of inflammatory mediators in human endometrium during progesterone with- drawal and early pregnancy. J Clin Endocr Metab. 1999. 84(1):240–248					
58	Frates MC, Benson CB, Doubilet PM, et al.: Cervical ectopic pregnancy—results of conservative treatment. Radiology. 1994. 191(3):773–775	100				
59	Marchbanks PA, Annegers JF, Coulam CB, et al.: Risk-factors for ectopic pregnancy—a population-based study. JAMA-J Am Med Assoc. 1988. 259(12):1823–1827	99				
60	Bouyer J, Coste J, Fernandez H, et al.: Sites of ectopic pregnancy: a 10 year population-based study of 1800 cases. Hum Reprod. 2002. 17(12):3224–3230	98				

# Table 1 continued

Rank	Articles	Citation times		
61	Brunham RC, Binns B, Mcdowell J, et al.: <i>Chlamydia trachomatis</i> infection in women with ectopic pregnancy. Obstet Gynecol. 1986. 67(5):722–726	97		
62	Kobayash. M, Hellman LM, Fillisti LP: Ultrasound—an aid in diagnosis of ectopic pregnancy. Am J Obstet Gynecol. 1969. 103(8):1131			
63	Pisarska MD, Carson SA, Buster JE: Ectopic pregnancy. Lancet. 1998. 351(9109):1115–1120	95		
64	Bradley WG, Fiske CE, Filly RA: The double sac sign of early intrauterine pregnancy—use in exclusion of ectopic pregnancy. Radiology. 1982. 143(1):223–226	95		
65	Glock JL, Johnson JV, Brumsted JR: Efficacy and safety of single-dose systemic methotrexate in the treatment of ectopic preg- nancy. Fertil Steril. 1994. 62(4):716–721	94		
56	Brown DL, Doubilet PM: Transvaginal sonography for diagnosing ectopic pregnancy—positivity criteria and performance- characteristics. J Ultras Med. 1994. 13(4):259–266	94		
67	Schwartz RO, Dipietro DL: Beta-HCG as a diagnostic-aid for suspected ectopic pregnancy. Obstet Gynecol. 1980. 56(2):197–203	94		
68	Garcia AJ, Aubert JM, Sama J, et al.: Expectant management of presumed ectopic pregnancies. Fertil Steril. 1987. 48(3):395–400	93		
69	Aral SO, Mosher WD, Cates W: Vaginal douching among women of reproductive age in the United-States—1988. Am J Public Health. 1992. 82(2):210–214	92		
70	Fleischer AC, Pennell RG, Mckee MS, et al.: Ectopic pregnancy—features at transvaginal sonography. Radiology. 1990. 174(2):375–378	92		
71	Logerotlebrun H, Demouzon J, Bachelot A, et al.: Pregnancies and births resulting from in-vitro fertilization—French National Registry, analysis of data 1986–1990. Fertil Steril. 1995. 64(4):746–756	91		
72	Marcus SF, Brinsden PR: Analysis of the incidence and risk-factors associated with ectopic pregnancy following in-vitro fertiliza- tion and embryo-transfer. Hum Reprod. 1995. 10(1):199–203	91		
73	Brumsted J, Kessler C, Gibson C, et al.: A comparison of laparoscopy and laparotomy for the treatment of ectopic pregnancy. Obstet Gynecol. 1988. 71(6):889–892	91		
74	Romero R, Kadar N, Jeanty P, et al.: Diagnosis of ectopic pregnancy—value of the discriminatory human chorionic-gonadotro- pin zone. Obstet Gynecol. 1985. 66(3):357–360	91		
75	Decherney AH, Maheaux R, Naftolin F: Salpingostomy for ectopic pregnancy in the sole patent oviduct—reproductive out- come. Fertil Steril. 1982. 37(5):619–622	91		
76	Barnhart KT: Ectopic pregnancy. New Engl J Med. 2009. 361(4):379–387	90		
77	Brenner PF, Roy S, Mishell DR: Ectopic pregnancy—study of 300 consecutive surgically treated cases. JAMA-J Am Med Assoc. 1980. 243(7):673–676	90		
78	Marks WM, Filly RA, Callen PW, et al.: Decidual cast of ectopic pregnancy—confusing ultrasonographic appearance. Radiology. 1979. 133(2):451–454	90		
79	Kaplan BC, Dart RG, Moskos M, et al.: Ectopic pregnancy: prospective study with improved diagnostic accuracy. Ann Emerg Med. 1996. 28(1):10–17	89		
80	Murphy AA, Kettel LM, Nager CW, et al.: Operative laparoscopy versus laparotomy for the management of ectopic preg- nancy—a prospective trial. Fertil Steril. 1992. 57(6):1180–1185	89		
81	Sherman D, Langer R, Sadovsky G, et al.: Improved fertility following ectopic pregnancy. Fertil Steril. 1982. 37(4):497–502	89		
82	Schumacher A, Brachwitz N, Sohr S, et al.: Human chorionic gonadotropin attracts regulatory T cells into the fetal-maternal interface during early human pregnancy. J Immunol. 2009. 182(9):5488–5497	88		
83	Mol Bwj, Lijmer JG, Ankum WM, et al.: The accuracy of single serum progesterone measurement in the diagnosis of ectopic pregnancy: a meta-analysis. Hum Reprod. 1998. 13(11):3220–3227	88		
84	Zhang J, Thomas AG, Leybovich E: Vaginal douching and adverse health effects: a meta-analysis. Am J Public Health. 1997. 87(7):1207–1211	86		
85	VanVoorhis WC, Barret LK, Sweeney YTC, et al.: Repeated <i>Chlamydia trachomatis</i> infection of <i>Macaca nemestrina</i> fallopian tubes produces a Th1-like cytokine response associated with fibrosis and scarring. Infect Immun. 1997. 65(6):2175–2182	86		
86	Cheginl N, Flanders KC: Presence of transforming growth-factor-beta and their selective cellular-localization in human ovarian tissue of various reproductive stages. Endocrinology. 1992. 130(3):1707–1715			
87	Yovich JL, Turner SR, Murphy AJ: Embryo transfer technique as cause of ectopic pregnancies in invitro fertilization. Fertil Steril. 1985. 44(3):318–321			
88	Peterson HB, Xia ZS, Hughes JM, et al.: The risk of ectopic pregnancy after tubal sterilization. New Engl J Med. 1997. 336(11):762–767			
89	Mage G, Pouly JL, Dejoliniere JB, et al.: A preoperative classification to predict the intrauterine and ectopic pregnancy rates after distal tubal microsurgery. Fertil Steril. 1986. 46(5):807–810	85		
90	Fatum M, Rojansky N: Laparoscopic surgery during pregnancy. Obstet Gynecol Surv. 2001. 56(1):50–59	84		
91	Fernandez H, Benifla JL, Lelaidier C, et al.: Methotrexate treatment of ectopic pregnancy—100 cases treated by primary trans- vaginal injection under sonographic control. Fertil Steril. 1993. 59(4):773–777	84		

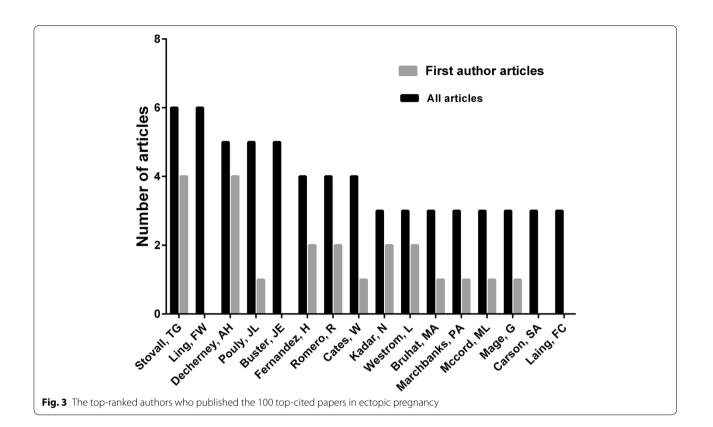
#### Table 1 continued

Rank	Articles	Citation times
92	Nyberg DA, Mack LA, Jeffrey RB, et al.: Endovaginal sonographic evaluation of ectopic pregnancy—a prospective-study. Am J Roentgenol. 1987. 149(6):1181–1186	
93	Decherney AH, Romero R, Naftolin, F: Surgical-management of unruptured ectopic pregnancy. Fertil Steril. 1981. 35(1):21–24	83
94	Bustillo M, Yee B: Assisted reproductive technology in the United States: 1996 results generated from the American Society for Reproductive Medicine/Society for Assisted Reproductive Technology Registry, Fertil Steril, 1999, 71(5):798–807	
95	Lipscomb GH, Bran D, Mccord ML, et al.: Analysis of three hundred fifteen ectopic pregnancies treated with single-dose methotrexate. Am J Obstet Gynecol. 1998. 178(6):1354–1356	
96	Condous G, Okaro E, Khalid A, et al.: The accuracy of transvaginal ultrasonography for the diagnosis of ectopic pregnancy prior to surgery. Hum Reprod. 2005. 20(5):1404–1409	
97	Wang HB, Guo Y, Wang, DZ et al.: Aberrant cannabinoid signaling impairs oviductal transport of embryos. Nat Med. 2004. 10(10):1074–1080	
98	Zeitz J: Assisted reproductive technology in the United States and Canada: 1995 results generated from the American Society for Reproductive Medicine Society for Assisted Reproductive Technology Registry. Fertil Steril. 1998. 69(3):389–398	81
99	Mccord ML, Muram D, Buster, JE et al.: Single serum progesterone as a screen for ectopic pregnancy: exchanging specificity and sensitivity to obtain optimal test performance. Fertil Steril. 1996. 66(4):513–516	81
100	Kurman RJ: The morphology, biology, and pathology of intermediate trophoblast—a look back to the present. Hum Pathol. 1991. 22(9):847–855	81



EP has been defined as pregnancy that develops after implantation of the blastocyst anywhere other than the endometrium lining of the uterine cavity. It remains a major gynecological problem in contemporary gynecological practice and continues to be an important cause of morbidity and mortality in women. Therefore, many studies have targeted the pathogenesis, diagnosis or treatment application to improve future prognosis. According to the implantation site of the blastocyst, EP is divided into tubal pregnancy, ovarian pregnancy, abdominal pregnancy, or intraligamentary pregnancy. Among the sites of EP, more than 95 % of EPs occur in the fallopian tubes. Some special-site EPs such as cesarean scar pregnancy (Godin et al. 1997; Hemminki and Merilainen 1996; Jurkovic et al. 2003; Seow et al. 2004; Sorbi et al. 2013), interstitial pregnancy (Lau and Tulandi 1999), cornual pregnancy (Timortritsch et al. 1992), and cervical pregnancy (Frates et al. 1994) were discussed in the 100 most cited papers.

The risks of an EP vary across women. Among the 100 articles, more than a quarter of them emphasized the risk factors of EP, among which the relationship between



# Table 2 List of authors who published more than 3 of most100 cited papers in ectopic pregnancy

# Table 3 List of journals that published more than 2 of top100 cited articles in ectopic pregnancy

Rank	Author	No. of articles	First author	Corresponding author
1	Stovall TG	6	4	4
2	Ling FW	6	0	0
3	Decherney AH	5	4	4
4	Pouly JL	5	1	0
5	Buster JE	5	0	0
6	Fernandez H	4	2	1
7	Romero R	4	2	1
8	Cates W	4	1	1
9	Kadar N	3	2	2
10	Westrom L	3	2	2
11	Bruhat MA	3	1	3
12	Marchbanks PA	3	1	1
13	Mccord ML	3	1	1
14	Mage G	3	1	0
15	Carson SA	3	0	0
16	Laing FC	3	0	0

Rank Journal No. of articles Total citation Impact factor 1 Fertil Steril 23 2601 4.59 2 1937 5.175 Obstet Gynecol 15 3 Am J Obstet 1700 4.704 10 Gynecol 4 JAMA-J Am 863 35.289 6 Med Assoc 5 New Engl J 6 790 55.873 Med Hum Reprod 514 4.569 6 5 7 Radiology 4 377 6.867 8 Brit Med J 3 666 17.445 9 Sex Transm Dis 2 507 2.842 Ultrasound 2 3.853 10 325 Obst Gyn 284 Brit J Obstet 3.448 11 2 Gynaec 12 Am J Public 2 178 4.552 Health

The journals with more total citation took precedence in the situation of equal numbers of articles

The first authors with more articles took precedence and then the corresponding author and at last the initials according to the order of the alphabet in the situation of equal numbers of articles

Table 4 List of countries that published the 100 top-citedarticles in ectopic pregnancy

Rank	Countries	ТР	тс	SP	СР
1	USA	65	8524	63	2
2	France	9	1196	9	0
3	UK	8	0	6	2
4	Canada	4	463	3	1
5	Sweden	4	420	2	2
6	Denmark	2	430	2	0
7	Finland	2	261	2	0
8	Netherlands	2	230	2	0
9	Israel	2	173	2	0
10	Belgium	2	111	1	1
11	Taiwan	1	143	1	0
12	Japan	1	96	1	0
13	Germany	1	88	1	0
14	Australia	1	0	0	1

TP refers to all the co-authors originating from the same country or territory contributed to the number of the 100 most cited articles in EP; TC refers to the number of 100 top-cited articles published by the first author originating from each country or territory; SP refers to single country or territory articles; CP refers to internationally collaborative articles. Rank: according to the order of TP, TC, SP, CP and the order of the alphabet of the initials

*Chlamydia trachomatis* infection and EP was discussed mostly (Brunham et al. 1986; Cates and Wasserheit 1991; Chow et al. 1990; Egger et al. 1998; Hillis et al. 1997; Van-Voorhis et al. 1997). Additionally, the authors focused on other risk factors that can lead to EP, such as pelvic inflammatory disease (PID), smoking, in vitro fertilization (IVF), the use of intrauterine contraceptive devices (IUD), and vaginal douching (Aral et al. 1992; Castles et al. 1999; Hillis et al. 1993; Logerotlebrun et al. 1995; Ory 1981; Rogers 2009; Westrom et al. 1992; Zhang et al. 1997). The phenomenon reminds us that the etiology and pathogenesis of EP for clinical and basic research has attracted close attention from many senior researchers.

The diagnosis of EP has been a hot topic in research across the world. A timely, early diagnosis can help patients obtain better pregnancy outcomes. Ultrasonography and  $\beta$ -hCG levels are important in the early diagnosis of EP (Crochet et al. 2013). Moreover, the combined application of ultrasound and  $\beta$ -hCG levels has great value in a precise diagnosis (Cacciatore et al. 1990; Kadar et al. 1981). We also found that the articles relating to early diagnosis were mainly cited before the 1990s, indicating that the effect of early diagnosis of EP on clinical practice and basic research still needs to be explored.

The treatment of EP has drawn attention from modern researchers. The treatments presented in the classic articles include expectant management and medical and surgical protocols. The focus of treatment is to select a safer and more effective method to preserve reproductive

Table 5 List of institutions that published 2 or more of the100 top-cited articles in ectopic pregnancy

Rank	Institutions	ТР	тс	SP	СР
1	Yale Univ	7	972	7	0
2	Ctr Dis Control	6	702	2	4
3	Ctr Dis Control & Prevent	6	406	1	5
4	Univ Tennessee	5	667	5	0
5	Univ Calif San Francisco	4	268	2	2
6	Hop Antoine Beclere	4	187	1	3
7	Emory Univ	4	167	0	4
8	Vanderbilt Univ	3	267	2	1
9	Univ Washington	3	209	1	2
10	Univ Penn	3	196	2	1
11	Hop Bicetre	3	98	0	3
12	Univ Calif Los Angeles	2	266	1	1
13	Univ Helsinki	2	261	2	0
14	Univ Amsterdam	2	230	2	0
15	Univ Lund Hosp	2	219	1	1
16	Harvard Univ	2	194	1	1
17	Univ Vermont	2	185	2	0
18	Baylor Coll Med	2	176	2	0
19	Amer Soc Reprod Med	2	163	2	0
20	Univ So Calif	2	90	1	1
21	Aarhus Univ	2	0	0	2
22	Univ Alabama	2	0	0	2
23	Univ Michigan	2	0	0	2

TP refers to all the co-authors originating from the same institution contributed to the number of the 100 most cited articles in EP; TC refers to the citation times of the 100 most cited articles in EP published as the first author institution; SP refers to single institution articles; CP refers to inter-institutionally collaborative articles. Rank: according to the order of TP, TC, SP, CP and the order of the alphabet of the initials

potential. Methotrexate treatment, especially single-dose methotrexate, is thought to reduce the potential cost and morbidity of hospitalization and surgery, which is discussed mostly as well (Glock et al. 1994; Stovall and Ling 1993; Stovall et al. 1991). Following EP, fertility is another topic that is commonly discussed in these classic articles (Sherman et al. 1982) which show improved intrauterine pregnancy after an ectopic pregnancy. Besides, ESEP study and DEMETER study show high rate of 2 years intrauterine pregnancy after an ectopic pregnancy which match the conclusion (Fernandez et al. 2013; Mol et al. 2014).

Although the top 100 articles have proved to be most useful to the vastly larger population of practicing scientists, some limitations are existed in our study (Van Noorden et al. 2014). First, the top-cited articles were always the older papers because of the limited life span of literature. Therefore, some points need to be updated, and such updates are likely to identify trends in research patterns (Garfield 1972). Another important problem

Table 6 The categories of research hotspots in 100 most cited articles in ectopic pregnancy

Rank	Key word	Frequency	
1	Ectopic pregnancy	79	
2	Treatment	26	
3	Risk factors	17	
4	Methotrexate	16	
5	Diagnosis	15	
6	Tubal pregnancy	14	
7	Chlamydia trachomatis infections	13	
8	HCG (Human Chorionic-Gonadotropin)	12	
9	Pelvic inflammatory disease	12	
10	Ultrasound	11	

with this type of analysis is the "obliteration by incorporation" phenomenon (Garfield 1987). This issue describes the process in which information from truly classic papers becomes cited less frequently and is absorbed into the body of current knowledge (Kelly et al. 2010). Second, the words that we used as subject terms were only "ectopic pregnancy" and "ectopic pregnancies", which may miss some citations related to our analysis such as those indexed with extrauterine pregnancy or heterotopic pregnancy. Furthermore, the only database that we searched was the SCI-expanded, and those articles published before 1965 were excluded from our study. Therefore, some "classic" articles from other databases or before 1965 may have also been missed in this analysis. Additionally, self-citation, journal bias and language bias were not controlled for in our study, and these issues may have affected our research, whereas citation analysis is still a feasible tool to comprehensively recognize the advances of EP research in the past and future research.

### Conclusions

Bibliometric analysis was used to provide a historical perspective on the progress in EP research over the past 50 years. The citation increases as time goes by, and it reaches its peak in the 1990s. Articles originating from the United States and published in high-impact journals were most likely to be cited in the field of EP research. The risk factors of EP like *Chlamydia trachomatis* infections and the treatment of EP especially like methotrexate medical management were screened to present the hotspots of EP research.

#### Authors' contributions

CH and XX contributed to the conception of this work; XC, ZC, ZC, KH and YT prepared the manuscript; XX and CH revised and approved the manuscript. All authors read and approved the final manuscript.

#### Author details

<sup>1</sup> Department of Obstetrics and Gynecology, Affiliated Hospital, Logistics University of the Chinese People's Armed Police Force, 220 Chenglin Road, Hedong District, Tianjin 300162, China. <sup>2</sup> Department of Equipment, Affiliated Hospital, Logistics University of the Chinese People's Armed Police Force, Tianjin 300162, China. <sup>3</sup> Department of Hepatopancreatobiliary and Splenic Medicine, Affiliated Hospital, Logistics University of the Chinese People's Armed Police Force, 220 Chenglin Road, Hedong District, Tianjin 300162, China.

#### Acknowledgements

This work was supported by the Basic Science Research Fund (WHJ2014014) from Logistics University of the Chinese People's Armed Police Force.

#### **Competing interests**

The authors declare that they have no competing interests.

Received: 5 March 2016 Accepted: 10 October 2016 Published online: 19 October 2016

#### References

- Aral SO, Mosher WD, Cates W (1992) Vaginal douching among women of reproductive age in the United States—1988. Am J Public Health 82(2):210–214. doi:10.2105/ajph.82.2.210
- Baldwin K, Namdari S, Donegan D, Kovatch K, Ahn J, Mehta S (2013) 100 most cited articles in fracture surgery. Am J Orthop (Belle Mead NJ) 42(12):547–552
- Baltussen A, Kindler CH (2004) Citation classics in anesthetic journals. Anesth Analg 98(2):443–451 **(table of contents)**
- Brunham RC, Binns B, McDowell J, Paraskevas M (1986) *Chlamydia trachomatis* infection in women with ectopic pregnancy. Obstet Gynecol 67(5):722–726
- Cacciatore B, Stenman UH, Ylostalo P (1990) Diagnosis of ectopic pregnancy by vaginal ultrasonography in combination with a discriminatory serum hcg level of 1000-iu/1 (irp). Br J Obstet Gynaecol 97(10):904–908. doi:10.1111/j.1471-0528.1990.tb02445.x
- Campbell FM (1990) National bias: a comparison of citation practices by health professionals. Bull Med Libr Assoc 78(4):376–382
- Castles A, Adams EK, Melvin CL, Kelsch C, Boulton ML (1999) Effects of smoking during pregnancy—five meta-analyses. Am J Prev Med 16(3):208–215. doi:10.1016/s0749-3797(98)00089-0
- Cates W, Wasserheit JN (1991) Genital chlamydial infections—epidemiology and reproductive sequelae. Am J Obstet Gynecol 164(6):1771–1781
- Chang J, Elam-Evans LD, Berg CJ, Herndon J, Flowers L, Seed KA, Syverson CJ (2003) Pregnancy-related mortality surveillance—United States, 1991–1999. MMWR Surveill Summ 52(2):1–8
- Chegini N, Flanders KC (1992) Presence of transforming growth factor-beta and their selective cellular localization in human ovarian tissue of various reproductive stages. Endocrinology 130(3):1707–1715. doi:10.1210/ endo.130.3.1537318
- Chow JM, Yonekura ML, Richwald GA, Greenland S, Sweet RL, Schachter J (1990) The association between *Chlamydia trachomatis* and ectopic pregnancy—a matched-pair, case–control study. JAMA-J Am Med Assoc 263(23):3164–3167. doi:10.1001/jama.263.23.3164
- Conway DJ, Holland MJ, Bailey RL, Campbell AE, Mahdi OS, Jennings R, Mbena E, Mabey DC (1997) Scarring trachoma is associated with polymorphism in the tumor necrosis factor alpha (TNF-alpha) gene promoter and with elevated TNF-alpha levels in tear fluid. Infect Immun 65(3):1003–1006
- Crochet JR, Bastian LA, Chireau MV (2013) Does this woman have an ectopic pregnancy? The rational clinical examination systematic review. JAMA 309(16):1722–1729. doi:10.1001/jama.2013.3914
- Egger M, Low N, Smith GD, Lindblom B, Herrmann B (1998) Screening for chlamydial infections and the risk of ectopic pregnancy in a county in Sweden: ecological analysis. Br Med J 316(7147):1776–1780
- Fernandez H, Capmas P, Lucot JP, Resch B, Panel P, Bouyer J (2013) Fertility after ectopic pregnancy: the DEMETER randomized trial. Hum Reprod 28(5):1247–1253. doi:10.1093/humrep/det037
- Frates MC, Benson CB, Doubilet PM, Disalvo DN, Brown DL, Laing FC, Rein MS, Osathanondh R (1994) Cervical ectopic pregnancy—results of conservative treatment. Radiology 191(3):773–775
- Garfield E (1972) Citation analysis as a tool in journal evaluation. Science 178(4060):471–479

Garfield E (2006) The history and meaning of the journal impact factor. JAMA 295(1):90–93. doi:10.1001/jama.295.1.90

Gaydos CA, Howell MR, Pare B, Clark KL, Ellis DA, Hendrix RM, Gaydos JC, McKee KT Jr, Quinn TC (1998) *Chlamydia trachomatis* infections in female military recruits. N Engl J Med 339(11):739–744. doi:10.1056/ NEJM199809103391105

Glock JL, Johnson JV, Brumsted JR (1994) Efficacy and safety of single-dose systemic methotrexate in the treatment of ectopic pregnancy. Fertil Steril 62(4):716–721

Godin PA, Bassil S, Donnez J (1997) An ectopic pregnancy developing in a previous caesarian section scar. Fertil Steril 67(2):398–400. doi:10.1016/ s0015-0282(97)81930-9

Hemminki E, Merilainen J (1996) Long-term effects of cesarean sections: ectopic pregnancies and placental problems. Am J Obstet Gynecol 174(5):1569–1574. doi:10.1016/s0002-9378(96)70608-7

Hillis SD, Joesoef R, Marchbanks PA, Wasserheit JN, Cates W, Westrom L (1993) Delayed care of pelvic inflammatory disease as a risk factor for impaired fertility. Am J Obstet Gynecol 168(5):1503–1509

Hillis SD, Owens LM, Marchbanks PA, Amsterdam LE, MacKenzie WR (1997) Recurrent chlamydial infections increase the risks of hospitalization for ectopic pregnancy and pelvic inflammatory disease. Am J Obstet Gynecol 176(1):103–107. doi:10.1016/s0002-9378(97)80020-8

Jurkovic D, Hillaby K, Woelfer B, Lawrence A, Salim R, Elson CJ (2003) Firsttrimester diagnosis and management of pregnancies implanted into the lower uterine segment Cesarean section scar. Ultrasound Obstet Gynecol 21(3):220–227. doi:10.1002/uog.56

Kadar N, Devore G, Romero R (1981) Discriminatory hcg zone—its use in the sonographic evaluation for ectopic pregnancy. Obstet Gynecol 58(2):156–161

Kalman S, Mitchell W, Marathe R, Lammel C, Fan J, Hyman RW, Olinger L, Grimwood J, Davis RW, Stephens RS (1999) Comparative genomes of *Chlamydia pneumoniae* and *C. trachomatis*. Nat Genet 21(4):385–389. doi:10.1038/7716

Kavanagh RG, Kelly JC, Kelly PM, Moore DP (2013) The 100 classic papers of pediatric orthopaedic surgery: a bibliometric analysis. J Bone Joint Surg Am 95(18):e134. doi:10.2106/JBJS.L01681

Kelly JC, Glynn RW, O'Briain DE, Felle P, McCabe JP (2010) The 100 classic papers of orthopaedic surgery: a bibliometric analysis. J Bone Joint Surg Br 92(10):1338–1343. doi:10.1302/0301-620X.92B10.24867

Kliegl R, Bates D (2011) International collaboration in psychology is on the rise. Scientometrics 87(1):149–158. doi:10.1007/s11192-010-0299-0

Kobayashi M, Hellman LM, Fillisti LP (1969) Ultrasound—an aid in the diagnosis of ectopic pregnancy. Am J Obstet Gynecol 103(8):1131–1140

Lau S, Tulandi T (1999) Conservative medical and surgical management of interstitial ectopic pregnancy. Fertil Steril 72(2):207–215. doi:10.1016/ s0015-0282(99)00242-3

Link AM (1998) US and non-US submissions: an analysis of reviewer bias. JAMA 280(3):246–247

Logerotlebrun H, Demouzon J, Bachelot A, Spira A (1995) Pregnancies and births resulting from in vitro fertilization—French National Registry, analysis of data 1986 to 1990. Fertil Steril 64(4):746–756

Moed HF (2009) New developments in the use of citation analysis in research evaluation. Arch Immunol Ther Exp (Warsz) 57(1):13–18. doi:10.1007/ s00005-009-0001-5

Mol F, van Mello NM, Strandell A, Strandell K, Jurkovic D, Ross J, Barnhart KT, Yalcinkaya TM, Verhoeve HR, Graziosi GC, Koks CA, Klinte I, Hogstrom L, Janssen IC, Kragt H, Hoek A, Trimbos-Kemper TC, Broekmans FJ, Willemsen WN, Ankum WM, Mol BW, van Wely M, van der Veen F, Hajenius PJ (2014) Salpingotomy versus salpingectomy in women with tubal pregnancy (ESEP study): an open-label, multicentre, randomised controlled trial. Lancet 383(9927):1483–1489. doi:10.1016/S0140-6736(14)60123-9 Murray MR, Wang T, Schroeder GD, Hsu WK (2012) The 100 most cited spine articles. Eur Spine J 21(10):2059–2069. doi:10.1007/s00586-012-2303-2

Musa J, Daru PH, Mutihir JT, Ujah IA (2009) Ectopic pregnancy in Jos Northern Nigeria: prevalence and impact on subsequent fertility. Niger J Med 18(1):35–38

Nason GJ, Tareen F, Mortell A (2013) The top 100 cited articles in urology: an update. Can Urol Assoc J 7(1–2):E16–E24. doi:10.5489/cuaj.12223

Ory HW (1981) Ectopic pregnancy and intrauterine contraceptive devices new perspectives. Obstet Gynecol 57(2):137–144

Picknett T, Davis K (1999) The 100 most-cited articles from JMB. J Mol Biol 293(2):171–176. doi:10.1006/jmbi.1999.3148

Ramer I, Kanninen TT, Sisti G, Witkin SS, Spandorfer SD (2016) The serum brainderived neurotrophic factor concentration prior to initiation of an in vitro fertilization cycle predicts outcome. J Reprod Immunol. doi:10.1016/j. jri.2016.04.287

Rogers JM (2009) Tobacco and pregnancy. Reprod Toxicol 28(2):152–160. doi:10.1016/j.reprotox.2009.03.012

Schumacher A, Brachwitz N, Sohr S, Engeland K, Langwisch S, Dolaptchieva M, Alexander T, Taran A, Malfertheiner SF, Costa SD, Zimmermann G, Nitschke C, Volk HD, Alexander H, Gunzer M, Zenclussen AC (2009) Human chorionic gonadotropin attracts regulatory T cells into the fetal-maternal interface during early human pregnancy. J Immunol 182(9):5488–5497. doi:10.4049/jimmunol.0803177

Seow KM, Huang LW, Lin YH, Lin MYS, Tsai YL, Hwang JL (2004) Cesarean scar pregnancy: issues in management. Ultrasound Obstet Gynecol 23(3):247–253. doi:10.1002/uog.974

Sherman D, Langer R, Sadovsky G, Bukovsky I, Caspi E (1982) Improved fertility following ectopic pregnancy. Fertil Steril 37(4):497–502

Sisti G, Kanninen TT, Di TM, Witkin SS, Spandorfer SD (2016) Autophagy induction by sera from women undergoing an in vitro fertilization cycle varies with subsequent outcome. J Reprod Immunol. doi:10.1016/j. jri.2016.06.003

Sorbi F, Sisti G, Pieralli A, Di TM, Livi L, Buccoliero AM, Fambrini M (2013) Cervicoisthmic choriocarcinoma mimicking cesarean section scar ectopic pregnancy. J Res Med Sci 18(10):914–917

Stovall TG, Ling FW (1993) Single-dose methotrexate—an expanded clinicaltrial. Am J Obstet Gynecol 168(6):1759–1765

Stovall TG, Ling FW, Gray LA (1991) Single-dose methotrexate for treatment of ectopic pregnancy. Obstet Gynecol 77(5):754–757

Timortritsch IE, Monteagudo A, Matera C, Veit CR (1992) Sonographic evolution of cornual pregnancies treated without surgery. Obstet Gynecol 79(6):1044–1049

Van Noorden R, Maher B, Nuzzo R (2014) The top 100 papers. Nature 514(7524):550–553. doi:10.1038/514550a

VanVoorhis WC, Barret LK, Sweeney YTC, Kuo CC, Patton DL (1997) Repeated *Chlamydia trachomatis* infection of *Macaca nemestrina* fallopian tubes produces a Th1-like cytokine response associated with fibrosis and scarring. Infect Immun 65(6):2175–2182

Westrom L, Joesoef R, Reynolds G, Hagdu A, Thompson SE (1992) Pelvic inflammatory disease and fertility—a cohort study of 1,844 women with laparoscopically verified disease and 657 control women with normal laparoscopic results. Sex Transm Dis 19(4):185–192. doi:10.1097/00007435-199207000-00001

Zhang J, Thomas AG, Leybovich E (1997) Vaginal douching and adverse health effects: a meta-analysis. Am J Public Health 87(7):1207–1211. doi:10.2105/ajph.87.7.1207